

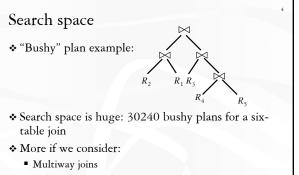
#### Announcements (April 15)

- ♦ Homework #4 due next Tuesday
- \* Classes on both Tuesday and Thursday next week
- Final exam on Monday, April 26
  - 3 hours—no time pressure!
  - Open book, open notes
  - Comprehensive, but with emphasis on the second half of the course and materials exercised in homework
- \* Project demo period: Tues./Wed. after the final
  - A sign-up sheet is circulating
  - Final report due before the demo

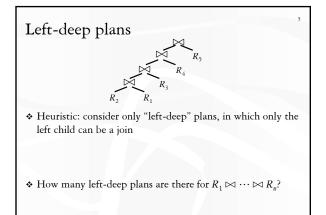
#### Review of the bigger picture

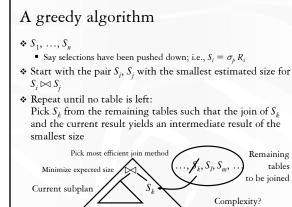
Query optimization

- Consider a space of possible plans
- \* Estimate costs of plans in the search space
- ✤ Search through the space for the "best" plan (today)
- The Focus on select-project-join query blocks
  - Join ordering is the most important subproblem



- Different join methods
- Placement of selection and projection operators







#### Query optimization in System R

- \* A.k.a. Selinger-style query optimization
  - The classic paper on query optimization (Selinger et al., *SIGMOD* 1979)
- \* Basic ideas
  - Left-deep trees only
  - Bottom-up generation of plans using dynamic programming
  - "Interesting orders"

#### Bottom-up plan generation

- Observation 1: Once we have joined k tables together, the method of joining this result further with another table is independent of the previous join methods
- Observation 2: Any subplan of an optimal plan must also be optimal (otherwise we could replace the subplan to get a better overall plan)
- The Not exactly accurate (next slide)
- \* Bottom-up generation of optimal left-deep plans
  - Compute the optimal plans for joining k tables together
     Suboptimal plans are pruned
  - From these plans, derive optimal plans for joining k+1 tables

#### The need for "interesting order"

- **\*** Example:  $R(A, B) \bowtie S(A, C) \bowtie T(A, D)$
- Best plan for  $R \bowtie S$ : nested-loop join (beats sort-merge)
- Best overall plan: sort-merge join R and S, and then sortmerge join with T
  - Subplan of the optimal plan is not optimal!
- Why?
  - The result of the sort-merge join of R and S is sorted on A
  - This is an interesting order that can be exploited by later processing (e.g., join, duplicate elimination, GROUP BY, ORDER BY, etc.)!

#### Dealing with interesting orders

- \* When picking the best plan
  - Comparing their costs is not enough
     Plans are not totally ordered by cost anymore
  - · Comparing interesting orders is also needed
    - Plans are now partially ordered
    - Plan X is better than plan Y if
      - Cost of X is lower than Y
      - Interesting orders produced by X subsume those produced by Y
- Need to keep a set of optimal plans for joining every combination of k tables
  - At most one for each interesting order

#### System-R algorithm

- \* Pass 1: Find the best single-table plans
- Pass 2: Find the best two-table plans by considering each single-table plan (from Pass 1) as the outer input and every other table as the inner input

11

12

- Pass k: Find the best k-table plans by considering each (k-1)-table plan (from Pass k-1) as the outer input and every other table as the inner input
- \* Heuristics
  - Push selections and projections down
  - Process cross products at the end

#### Reasoning about predicates

\* SELECT \* FROM R, S, TWHERE R.A = S.A AND S.A = T.A;

- \* Looks like a cross product between R and T
  - No join condition

#### System-R algorithm example

- \$ SELECT SID, CID FROM Student, Enroll, Course WHERE Student.age < 10 AND Student.SID = Enroll.SID AND Enroll.CID = Course.CID AND Course.title LIKE '%data%';
- Primary keys/indexes
  Student(SID), Enroll(CID, SID), Course(CID)
- \* Ordered, secondary indexes
  - Student(age), Course(title)

#### Example: pass 1

- Plans for {Student}
  - S1: Table scan, then filter (*age* < 10); cost 100; result ordered by *SID*
  - S2: Index scan using condition (age < 10); cost 5; result ordered by age
- ✤ Plans for {Enroll}
  - E1: Table scan;
  - cost 1000; result ordered by CID, SID
- ♦ Plans for {Course}
  - C1: Table scan, then filter (*title* LIKE '%data%'); cost 40; result ordered by CID
  - C2: Index scan with filter (*title* LIKE '%data%'); cost 60; result ordered by *title*

## Example: pass 2

♦ Plans for {Student, Enroll}

SELECT SID, CID FROM Student, Enroll, Course WHERE Student.age < 10 AND Student.SID = Enroll.SID AND Enroll.CID = Course.CID AND Course.title LIKE '%data%';

SELECT SID, CID

FROM Student, Enroll, Course WHERE Student.age < 10 AND Student.SID = Enroll.SID AND Enroll.CID = Course.CID AND Course.title LIKE '%data%'; 14

15

```
• Extending best plans for {Student}
```

• From S1 (table scan, then filter (age < 10))

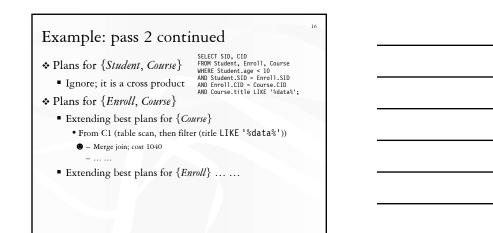
- Block-based nested loop join with Enroll; cost 1100
- Sort *Enroll* by *SID*, and merge join; cost 3100;
   ordered by *SID* ← no longer an interesting order

- ... ...

From S2 (index scan using condition (age < 10))</li>
 Block-based nested loop join with Enroll; cost 1005

- ... ...

• Extending best plans for {Enroll} .....



## Example: pass 3

SELECT SID, CID FROM Student, Enroll, Course WHERE Student.age < 10 AND Student.SID = Enroll.SID AND Enroll.CID = Course.CID AND Course.title LIKE '%data%';

18

\* Finally, plans for {Student, Enroll, Course}

Extending best plans for {Student, Enroll}

- (INDEX-SCAN(Student) NLJ Enroll) NLJ FILTER(Course); cost ...
  - ... ...
- Extending best plans for {Student, Course}
   None!
- Extending best plans for {*Enroll*, *Course*}
  - (FILTER(Course) SMJ Enroll) NLJ (INDEX-SCAN(Student)); cost ...
  - ... ...

#### Considering bushy plans

Straightforward generalization:

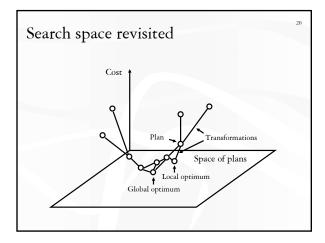
- Store all optimal 1-table, 2-table, ..., and k-table plans
- To find the optimal plan for k+1 tables
  - For every possible partition of these tables into two groups, find the best ways of joining the optimal plans for the two groups
  - Store the overall optimal plans

## Optimizer "blow-up"

✤ A 20-way join will easily choke an optimizer using the System-R algorithm

#### \* Solutions

- Heuristics-based query optimization
- Randomized query optimization (Ioannidis & Kang, SIGMOD 1990)
- Genetic programming (PostgreSQL)



21

#### Transformations

# Relational algebra equivalences (or query rewrite rules in general):

- ♦ Join method choice:  $R \bowtie_{method1} S \rightarrow R \bowtie_{method2} S$
- ♦ Join commutativity:  $R \bowtie S \rightarrow S \bowtie R$
- ♦ Left join exchange:  $(R \bowtie S) \bowtie T \rightarrow R \bowtie (T \bowtie S)$
- ☞ Why the last two redundant rules?

#### Iterative improvement

Repeat until some stopping condition (e.g., time runs out):

22

23

24

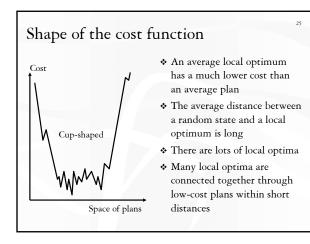
- Start with a random plan
- Repeatedly go downhill (i.e., pick a neighbor with a lower cost randomly) to get to a local optimum
- \* Return the smallest local optimum found

#### Simulated annealing

- \* Start with a plan and an initial temperature
- \* Repeat until temperature is 0:
  - Repeat until some equilibrium (e.g., a fixed number of iterations):
    - Move to a random neighbor of the plan (an uphill move is allowed with probability  $e^{-\Delta cost/temperature}$ )
      - Larger  $\rightarrow$  smaller probability
      - Lower temperature  $\rightarrow$  smaller probability
- Reduce temperature
- \* Return the plan visited with the lowest cost

#### Two-phase optimization

- Phase I: run iterative improvement for a while to find a good local optimum
- Phase II: run simulated annealing with a low initial temperature to get more improvements
- Why does this heuristic tend to work better than both iterative improvement and simulated annealing?



#### Comparison of randomized algorithms

- Iterative improvement
- Simulated annealing

#### \* Two-phase

- Phase I uses iterative improvement to get to the cup bottom quickly
- Phase II uses simulated annealing to explore the cup bottom further