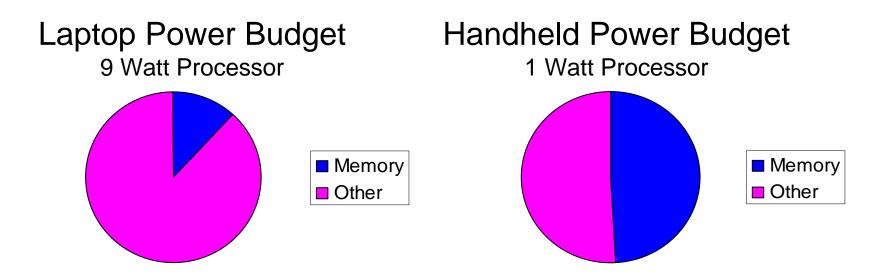
Outline for Today

- Objective
 - Power-aware memory
- Announcements

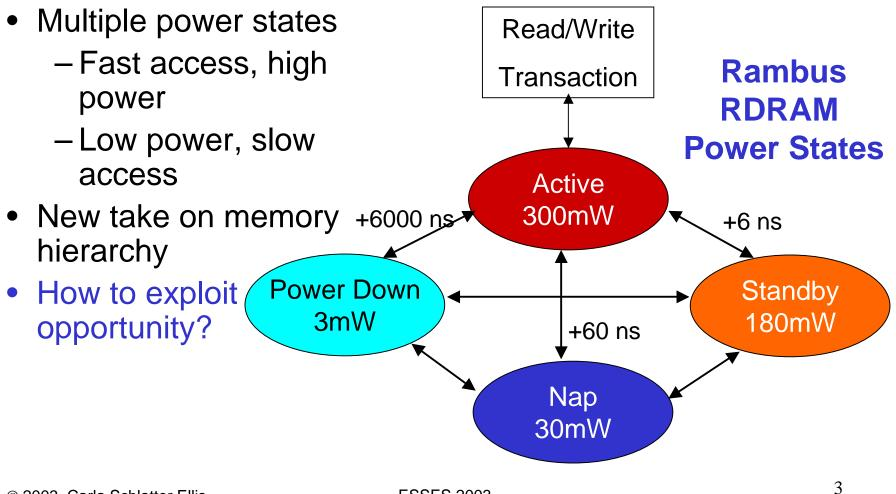
Memory System Power Consumption



- Laptop: memory is small percentage of total power budget
- Handheld: low power processor, memory is more important

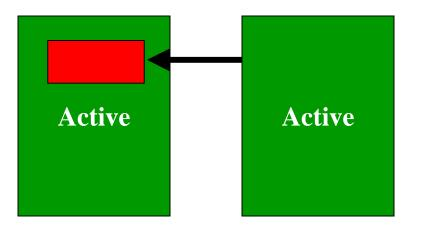
© 2003, Carla Schlatter Ellis

Opportunity: Power Aware DRAM



RDRAM as a Memory Hierarchy

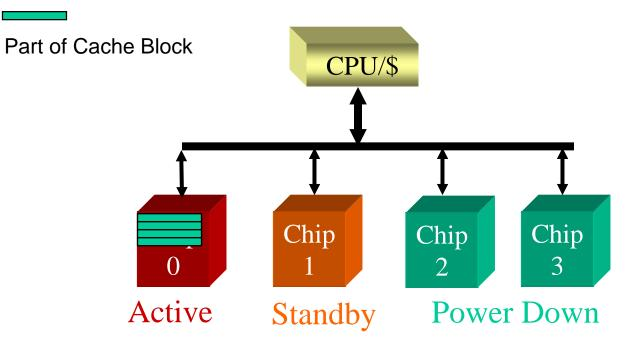
- Each chip can be independently put into appropriate power mode
- Number of chips at each "level" of the hierarchy can vary dynamically.



Policy choices

- initial page placement in an "appropriate" chip
- dynamic movement of page from one chip to another
- transitioning of power state of chip containing page

RAMBUS RDRAM Main Memory Design

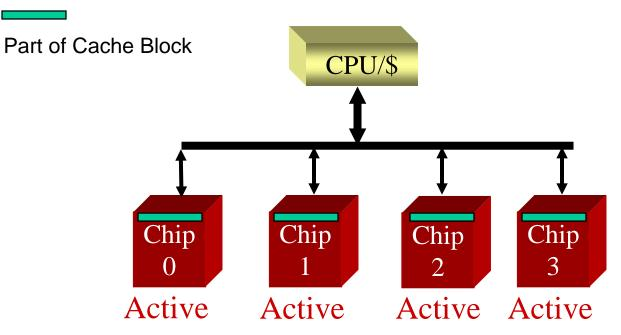


- Single RDRAM chip provides high bandwidth per access
 - Novel signaling scheme transfers multiple bits on one wire
 - Many internal banks: many requests to one chip
- Energy implication: Activate only one chip to perform access at same high bandwidth as conventional design

© 2003, Carla Schlatter Ellis

ESSES 2003

Conventional Main Memory Design



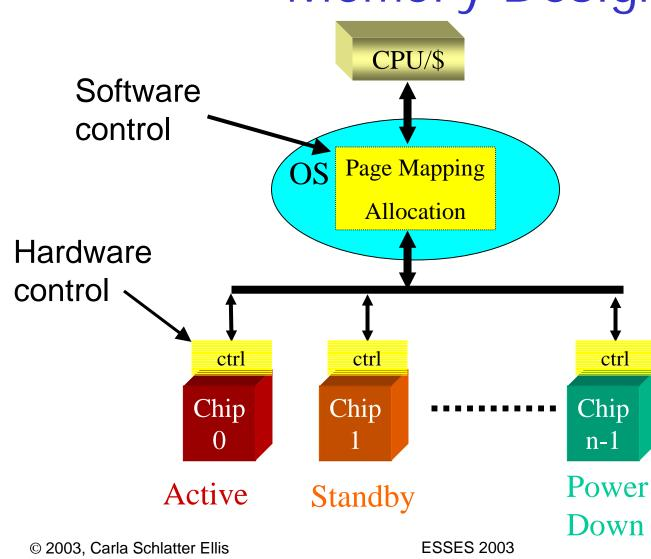
- Multiple DRAM chips provide high bandwidth per access
 - Wide bus to processor
 - Few internal banks
- Energy implication: Must activate all those chips to perform access at high bandwidth

Exploiting the Opportunity

Interaction between power state model and access locality

- How to manage the power state transitions?
 - Memory controller policies
 - Quantify benefits of power states
- What role does software have?
 - Energy impact of allocation of data/text to memory.

Power-Aware DRAM Main Memory Design



- Properties of PA-DRAM allow us to access and control each chip individually
- 2 dimensions to affect energy policy: HW controller / OS
- Energy strategy:
 - Cluster accesses to already powered up chips
 - Interaction between power state transitions and data locality

Power-Aware Virtual Memory Based On Context Switches

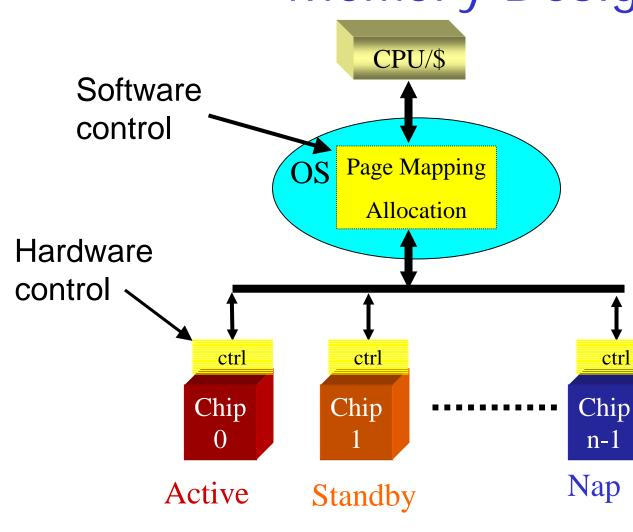
Huang, Pillai, Shin, "Design and Implementation of Power-Aware Virtual Memory", USENIX 03.

Basic I dea

- Power state transitions under SW control (not HW controller)
- Treated explicitly as memory hierarchy: a process's active set of nodes is kept in higher power state
- Size of active node set is kept small by grouping process's pages in nodes together "energy footprint"
 - Page mapping viewed as NUMA layer for implementation
 - Active set of pages, $\alpha_{\rm i},$ put on preferred nodes, $\rho_{\rm i}$
- At context switch time, hide latency of transitioning
 - Transition the union of active sets of the next-to-run and likely next-after-that processes to standby (pre-charging) from nap
 - Overlap transitions with other context switch overhead

Power-Aware DRAM Main Memory Design

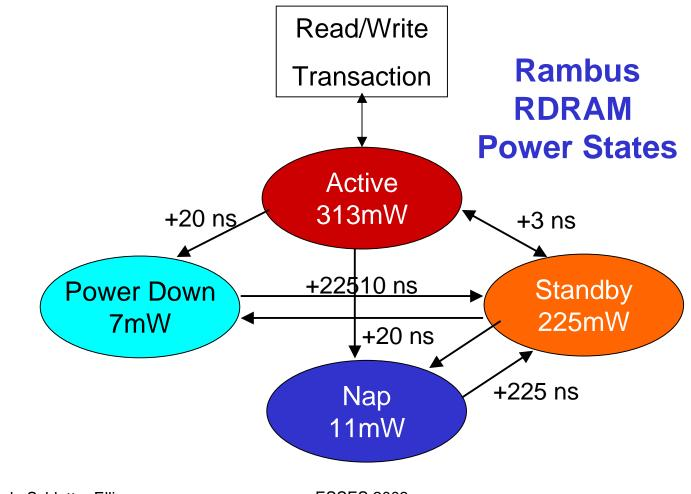
ESSES 2003



© 2003, Carla Schlatter Ellis

- Properties of PA-DRAM allow us to access and control each chip individually
- 2 dimensions to affect energy policy: HW controller / OS
- Energy strategy:
 - Cluster accesses to preferred memory nodes per process
 - OS triggered power state transitions on context switch

Rambus RDRAM



ESSES 2003

RDRAM Active Components

	Refresh	Clock	Row decoder	Col decoder
Active	X	X	X	X
Standby	X	X	X	
Nap	X	X		
Pwrdn	X			

Determining Active Nodes

- A node is active iff at least one page from the node is mapped into process *i*'s address space.
- Table maintained whenever page is mapped in or unmapped in kernel.
- Alternatives rejected due to overhead:
 - Extra page faults
 - Page table scans
- Overhead is only one incr/decr
 per mapping/unmapping op

count	n ₀	n ₁	 n ₁₅
p ₀	108	2	17
p _n	193	240	4322

Implementation Details

Problem:

DLLs and files shared by multiple processes (buffer cache) become scattered all over memory with a straightforward assignment of incoming pages to process's active nodes – large energy footprints afterall.

Implementation Details

Solutions:

- DLL Aggregation
 - Special case DLLs by allocating Sequential firsttouch in low-numbered nodes
- Migration
 - Kernal thread kmigrated running in background when system is idle (waking up every 3s)
 - Scans pages used by each process, migrating if conditions met
 - Private page not on
 - Shared page outside $\cap \, \rho_i$

Process	ρ	α							
syslog	14	0(3)	8(5)	9(51)	10(1)	11(I)	13(3)	14(76)	
login	11	0(12)	8(7)	9(112)	11(102)	12(5)	14(20)	15(1)	
startx	13	0(21)	7(12)	8(3)	9(7)	10(12)	11(25)	13(131)	14(43)
X	12	0(125)	7(23)	8(47)	9(76)	10(223)	11(19)	12(1928)	13(82)
		14(77)	15(182))	0.0	10.5			0222
sawfish	10	0(180)	7(5)	8(12)	9(1)	10(278)	13(25)	14(5)	15(233)
vim	10,15	0(12)	9(218)	10(5322)	14(22)	15(4322)		

Table 2: A snapshot of processes' node usage pattern

Process	P	α					
syslog	14	0(108)	1(2)	11(13)	14(17)		
login	11	0(148)	1(4)	11(98)	15(9)		
startx	13	0(217)	1(12)	13(25)	- 6355		
X	12	0(125)	1(417)	9(76)	11(793)	12(928)	13(169) 14(15)
sawfish	10	0(193)	1(281)	10(179)	13(25)	14(11)	15(50)
vim	10,15) 15(4322)		0.500,000,000

Table 3: Effect of aggregating pages used by DLLs.

Process	ρ	α			
syslog	14	0(15)	14(125)		
login	11	0(76)	11(183)		
startx	13	0(172)	13(82)		
X	12	0(225)	1(2)	12(2220)	
sawfish	10	0(207)	1(56)	10(436)	
vim	10,15	0(12)	1(240)	10(5322)	15(4322)

Table 4: Effect of library aggregation with page migration.

© 2003, Carla Schlatter Ellis

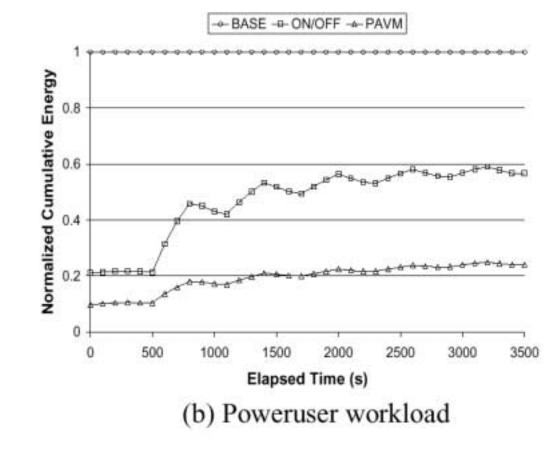
ESSES 2003

Evaluation Methodology

- Linux implementation
- Measurements/counts taken of events and energy results calculated (not measured)
- Metric energy used by memory (only).
- Workloads 3 mixes: light (editting, browsing, MP3), poweruser (light + kernel compile), multimedia (playing mpeg movie)
- Platform 16 nodes, 512MB of RDRAM
- Not considered: DMA and kernel maintenance threads

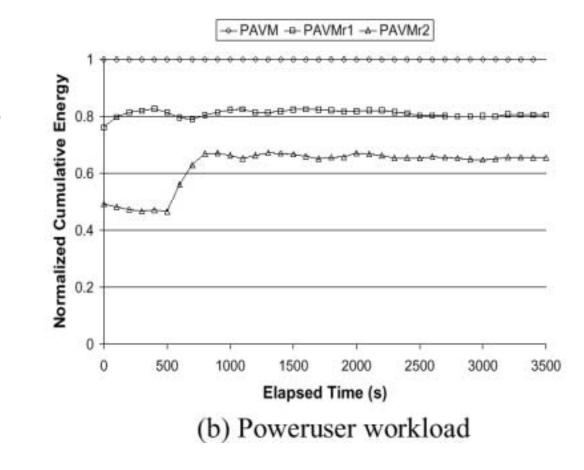
Results

- Base standby when not accessing
- On/Off nap when system idle
- PAVM



Results

- PAVM
- PAVMr1 DLL aggregation
- PAVMr2 both DLL aggregation & migration



Results

	Light	Poweruser	Multimedia
Base	4100 mW	4118 mW	4230 mW
On/Off	892 mW	2324 mW	3991 mW
PAVM	465 mW	986 mW	2687 mW
PAVMr1	397 mW	791 mW	2442 mW
PAVMr2	237 mW	646 mW	1725 mW

Conclusions

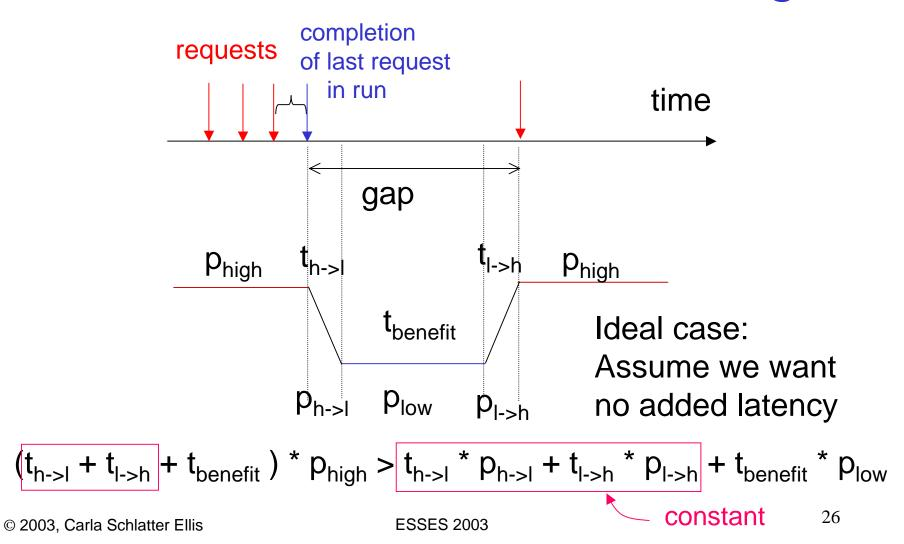
- Multiprogramming environment.
- Basic PAVM: save 34-89% energy of 16 node RDRAM
- With optimizations: additional 20-50%
- Works with other kinds of power-aware memory devices

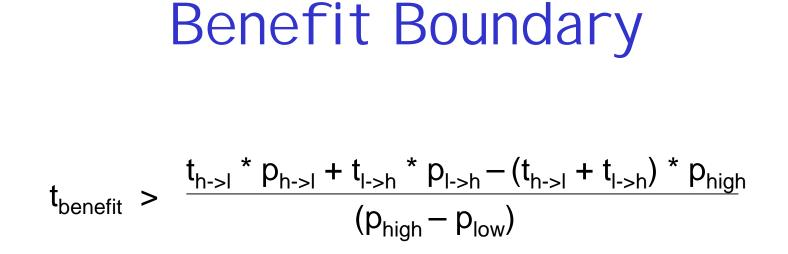
Discussion: What about page replacement policies? Should (or *how* should) they be power-aware?

Related Work

- Lebeck et al, ASPLOS 2000 dynamic hardware controller policies and page placement
- Fan et al
 - ISPLED 2001
 - PACS 2002
- Delaluz et al, DAC 2002

Power State Transitioning



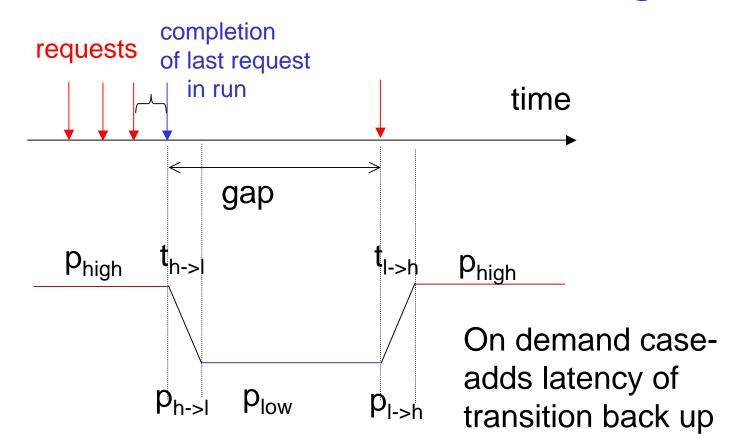


 $gap \ge t_{h \rightarrow l} + t_{l \rightarrow h} + t_{benefit}$

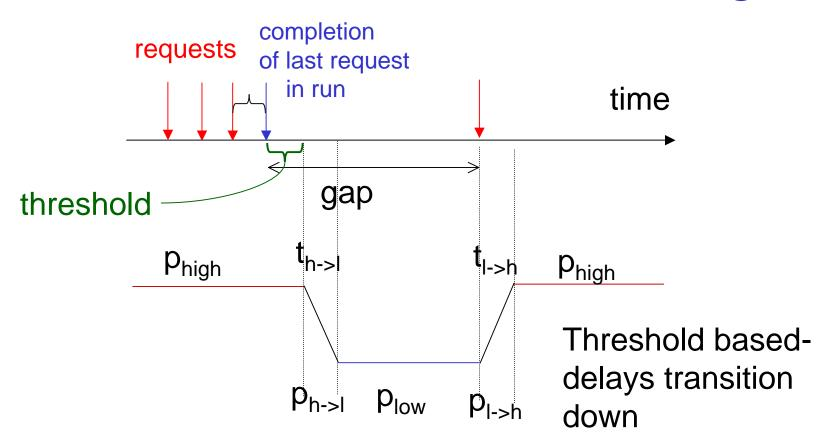
© 2003, Carla Schlatter Ellis

ESSES 2003

Power State Transitioning



Power State Transitioning



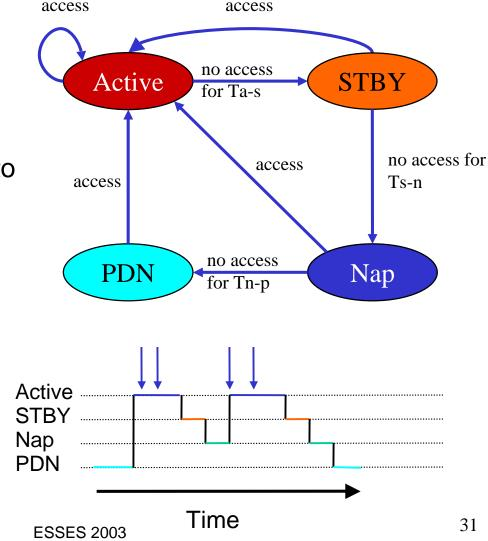
Dual-state HW Power State Policies access Active All chips in one base state ۲ Individual chip Active • No pending while pending requests access access Return to base power ulletstate if no pending access Standby/Nap/Powerdown Active Access Base Time **ESSES 2003** © 2003, Carla Schlatter Ellis

Quad-state HW Policies

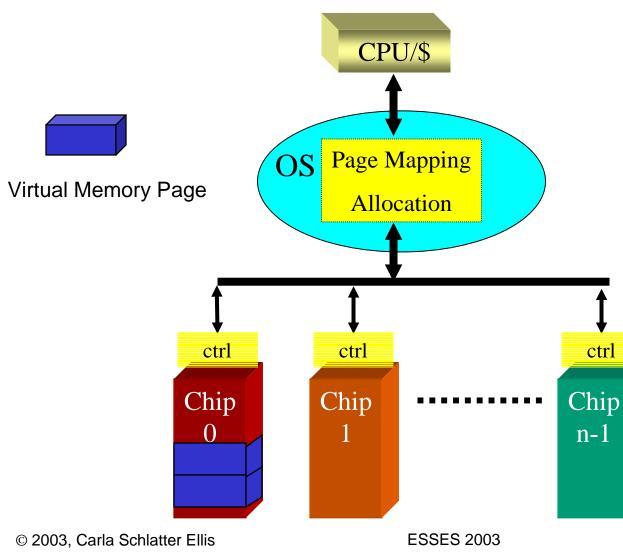
- Downgrade state if no access for threshold time
- Independent transitions based on access pattern to each chip
- Competitive Analysis
 - rent-to-buy
 - Active to nap 100's of ns

Access

- Nap to PDN 10,000 ns



Page Allocation and Power-Aware DRAM



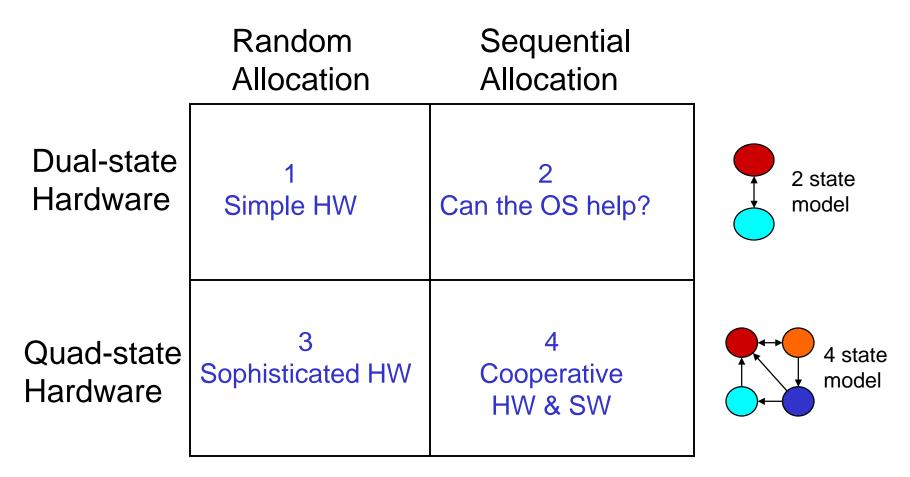
- Physical address determines which chip is accessed
- Assume noninterleaved memory
 - Addresses 0 to N-1 to chip 0, N to 2N-1 to chip 1, etc.
- Entire virtual memory page in one chip
- Virtual memory page allocation influences chiplevel locality

Page Allocation Polices

Virtual to Physical Page Mapping

- Random Allocation baseline policy
 - Pages spread across chips
- Sequential First-Touch Allocation
 - Consolidate pages into minimal number of chips
 - One shot
- Frequency-based Allocation
 - First-touch not always best
 - Allow (limited) movement after first-touch

The Design Space



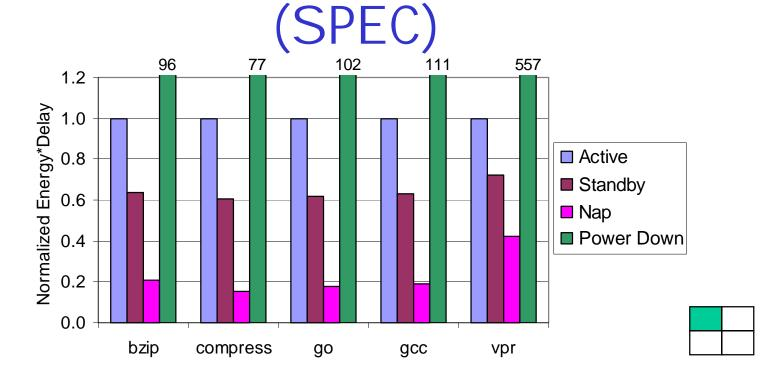
Methodology

- Metric: Energy*Delay Product
 - Avoid very slow solutions
- Energy Consumption (DRAM only)
 - Processor & Cache affect runtime
 - Runtime doesn't change much in most cases
- 8KB page size
- L1/L2 non-blocking caches
 - 256KB direct-mapped L2
 - Qualitatively similar to 4-way associative L2
- Average power for transition from lower to higher state
- Trace-driven and Execution-driven simulators

Methodology Continued

- Trace-Driven Simulation
 - Windows NT personal productivity applications (Etch at Washington)
 - Simplified processor and memory model
 - Eight outstanding cache misses
 - Eight 32Mb chips, total 32MB, non-interleaved
- Execution-Driven Simulation
 - SPEC benchmarks (subset of integer)
 - SimpleScalar w/ detailed RDRAM timing and power models
 - Sixteen outstanding cache misses
 - Eight 256Mb chips, total 256MB, non-interleaved

Dual-state + Random Allocation

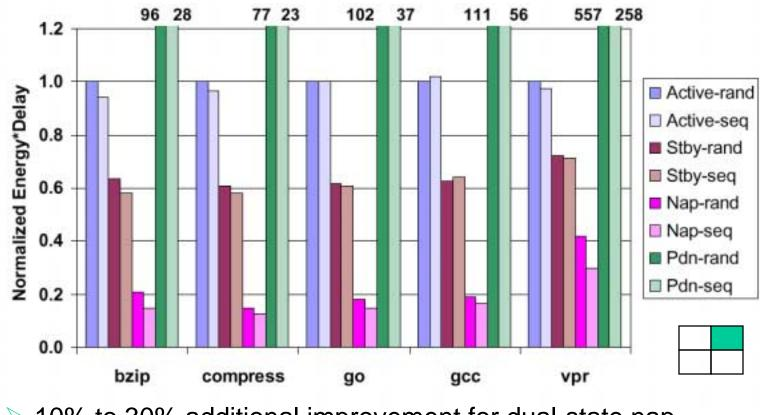


> All chips use same base state

- Nap is best 60% to 85% reduction in E*D over full power
- Simple HW provides good improvement

ESSES 2003

Benefits of Sequential Allocation (SPEC)

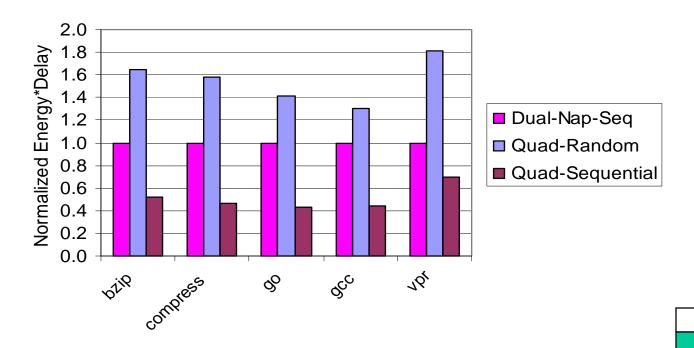


- 10% to 30% additional improvement for dual-state nap
- Some benefits due to cache effects

Results (Energy*Delay product)

	Random Allocation	Sequential Allocation	_
Dual-state Hardware	Nap is best 60%-85% improvement	10% to 30% improvement for nap. Base for future results	2 state model
Quad-state Hardware	What about smarter HW?	Smart HW and OS support?	4 state model

Quad-state HW (SPEC)



- Base: Dual-state Nap Sequential Allocation
- Thresholds: Ons A->S; 750ns S->N; 375,000 N->P
- Quad-state + Sequential 30% to 55% additional improvement over dual-state nap sequential
- HW / SW Cooperation is important

Summary of Results (Energy*Delay product, RDRAM, ASPLOS00)

	Random Allocation	Sequential Allocation	
Dual-state Hardware	Nap is best dual-state policy 60%-85%	Additional 10% to 30% over Nap	2 state model
Quad-state Hardware	Improvement not obvious, Could be equal to dual-state	Best Approach: 6% to 55% over dual-nap-seq, 80% to 99% over all active.	4 state model

Conclusion

- New DRAM technologies provide opportunity
 - Multiple power states
- Simple hardware power mode management is effective
- Cooperative hardware / software (OS page allocation) solution is best